

Encise Monthly Snapshot

(NHI Price Based, Quick Data*)

May 2019

Research Category

Monthly

Date of Release

June 06, 2019



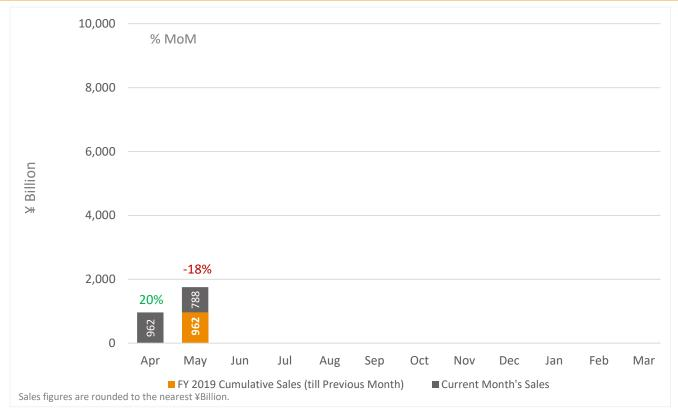
Monitoring Pharmaceutical Industry for the Society MFPR Shibuya bldg., 2-5, Shibuya 1-chome, Shibuya-ku, Tokyo 150-0002 Phone: +81-3-6712-6339 | Fax: +81-3-6712-6343

* Please note that only the most recent month data is 'Quick Data'; while the previous months' data is 'Fixed Data'. 'Quick Data' may slightly vary from the 'Fixed Data'.

Encise has prepared these reports by processing, editing, and developing estimates based on the ethical drug information we have collected. We do not guarantee the accuracy or completeness of this information, or that it meets any specific threshold in terms of content and/or quality.



FY 2019* (April 2019 to May 2019)



Source: Encise Inc.

| Monthly Sales | Apr | May | Jun | Jul | Aug | Sep | Oct | Nov | Dec | Jan | Feb | Mar |
|-------------------------------|-----|-------|-------|-------|-------|-------|-------|-------|-------|-------|-------|-------|
| FY 2019 Monthly | 962 | 788 | | | | | | | | | | |
| % Growth MoM | 20% | -18% | | | | | | | | | | |
| FY 2019 Monthly Cumulative | 962 | 1,750 | | | | | | | | | | |
| FY 2018 Monthly | 886 | 804 | 773 | 804 | 810 | 720 | 881 | 828 | 892 | 796 | 767 | 804 |
| % Growth MoM | 10% | -9% | -4% | 4% | 1% | -11% | 22% | -6% | 8% | -11% | -4% | 5% |
| FY 2018 Monthly Cumulative | 886 | 1,690 | 2,463 | 3,268 | 4,078 | 4,798 | 5,679 | 6,507 | 7,399 | 8,195 | 8,962 | 9,766 |

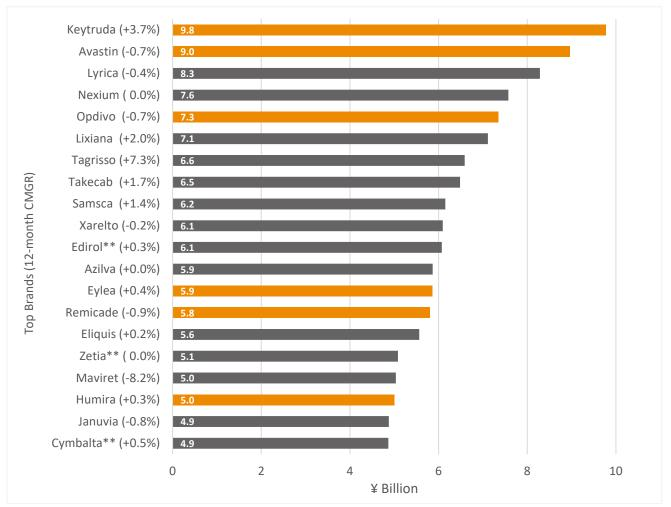
Source: Encise Inc.

* Please note that only the most recent month data is 'Quick Data'; while the previous months' data is 'Fixed Data'. 'Quick Data' may slightly vary from the 'Fixed Data'.

Encise has prepared these reports by processing, editing, and developing estimates based on the ethical drug information we have collected. We do not guarantee the accuracy or completeness of this information, or that it meets any specific threshold in terms of content and/or quality.



Top 20 Brands* (May 2019)



Source: Encise Inc.

** Total Sales of the Brand marketed by more than one company (including topical agents). **CMGR:** Compound Monthly Growth Rate

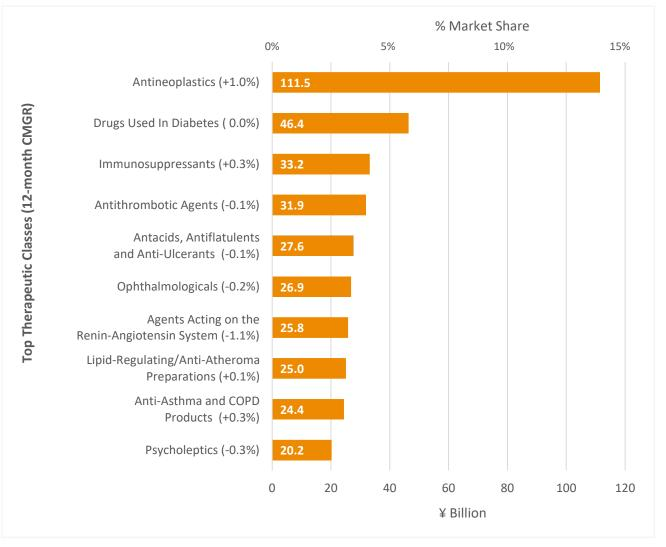
Biologics – Mab and other large molecules whose structures cannot be drawn Small Molecule – molecular structure can be drawn on paper

* Please note that only the most recent month data is 'Quick Data'; while the previous months' data is 'Fixed Data'. 'Quick Data' may slightly vary from the 'Fixed Data'.

Encise has prepared these reports by processing, editing, and developing estimates based on the ethical drug information we have collected. We do not guarantee the accuracy or completeness of this information, or that it meets any specific threshold in terms of content and/or quality.



Top 10 Therapeutic Classes* (May 2019)



Source: Encise Inc.

CMGR: Compound Monthly Growth Rate

* Please note that only the most recent month data is 'Quick Data'; while the previous months' data is 'Fixed Data'. 'Quick Data' may slightly vary from the 'Fixed Data'.

Encise has prepared these reports by processing, editing, and developing estimates based on the ethical drug information we have collected. We do not guarantee the accuracy or completeness of this information, or that it meets any specific threshold in terms of content and/or quality.

This page is intentionally left blank..





Monitoring Pharmaceutical Industry for the Society MFPR Shibuya bldg., 2-5, Shibuya 1-chome, Shibuya-ku, Tokyo 150-0002 Phone: +81-3-6712-6339 | Fax: +81-3-6712-6343

Encise Inc. © 2019 All Rights Reserved